

Model CT ONEhalf20 Melt Pressure Transmitter

for Extrusion and Polymer Processing

Product Introduction

ONEhalf20 Model CT Melt Pressure Transmitter incorporates a filled capillary design. This tried and proven design provides an electronic signal which is proportional to the measured pressure, and allows the transmitter to operate at a process temperature up to 750°F. The electronics of each transmitter is a Wheatstone Bridge - bonded strain gauge design insuring high accuracy, reliability and repeatability.

The Model CT Melt Pressure Transmitter has a 6" rigid stem along with 18" of flex capillary for optimum thermal isolation. The ModelCT is the mostcommon melt pressure transmitter style.

General Specifications

Mechanical

Pressure Ranges: 0-500 psi to 0-15,000 psi

metric ranges available

1/2-20 UNF thread Mounting:

Mounting Torque: 500 inch pounds maximum 15-5PH stainless steel Diaphragm:

Overload Capacity: 2 times FSO Temperatures: diaphragm 750°F

electronics 225°F

Accuracy: 0.5% FSO

Repeatability: better than 0.15% FSO

Zero Balance: +/- 10% FSO

Electrical

Type: bonded strain gauge,

4 leg Wheatstone Bridge

Bridge Resistance: 350 Ohm +/- 5%

Connector: 6 pin Bendix style bayonet 4-20 mA or 0-10 Vdc Output: Excitation Voltage: 24 Vdc - recomended Calibration: internal 80% FSO

Insulation: 1,000 Megohms at 50 Vdc

Features

- zero & span adjustment pots for precise output
- internal 80% shunt calibration
- direct replacement for competitor's models utilizing the Bendix 6 pin bayonet style connector
- all welded all stainless steel sealed construction
- two accuracy grades available 0.5% standard accuracy, or 0.25% optional

Model CT



Model CT with Type J Thermocouple Option



Benefits

- significant price/performance advantage over competitor's models
- reliable, repeatable and accurate pressure measurements
- ease of calibration and installation
- wide variety of pressure ranges
- two year warranty



Model CT ONEhalf20 Melt Pressure Transmitter

for Extrusion and Polymer Processing

ww.one

Ordering Guide

Model Number	Transmitter	Style
<u> </u>	1101101111101	<u> </u>

CT rigid stem with 18" flex capillary

<u>Accuracy</u>

"no designation" 0.5% Accuracy - standard

0.25% Accuracy

Rigid Stem Length

3

6 6" - standard

12 12"

Output

MA 4-20 mA 0-10 Vdc

Standard Pressure Ranges

-5C 0 - 500 psi -35B 0 - 35 bar 0 - 1,000 psi -70B 0 - 70 bar -1M

0 - 100 bar -1.5M 0 - 1,500 psi -1CB -3M 0 - 3,000 psi -2CB 0 - 200 bar -5M 0 - 5,000 psi -3.5CB 0 - 350 bar

-7.5M 0 - 7,500 psi -5CB 0 - 500 bar 0 - 700 bar -10M 0 - 10,000 psi -7CB

0 - 15,000 psi 0 - 1,000 bar -15M -1MB

Common Options

-8PIN 8 pin connector in place of standard 6 pin

-TCJ Thermocouple Type "J" -TCK Thermocouple Type "K" -PT100 100 Ohm Platinum RTD

-M18 M18 X 1.5 metric thread in place of 1/2-20 UNF

-FAxx Non-Standard flex armour length

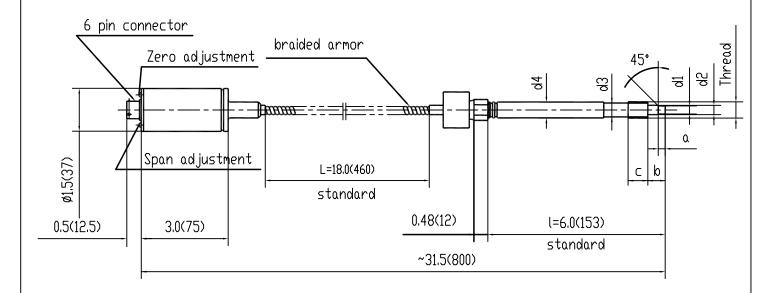
(xx specify in inches)

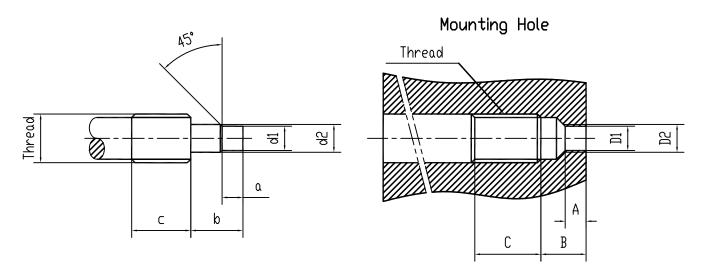
For configurations not listed please contact your local *ONEhalf20* distributor.

North America Toll Free 877 781-1881 Other Locations 416 781-1881 www.onehalf20.com



Model: CT6(V) or (MA) Dimensional Drawing Inches(mm)





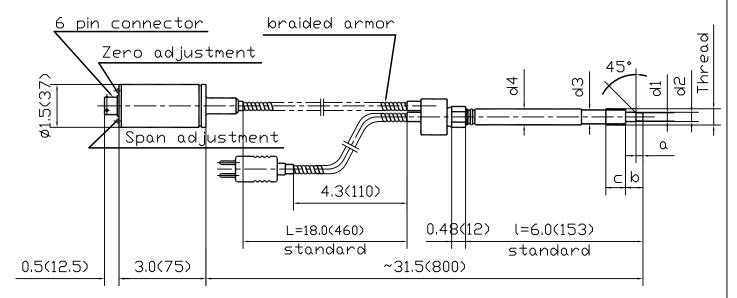
Thread	d1	d2	a	b	C	d3	d4
1/2″-20		Ø0.413(10.5)			0 629(16)	Ø0.41(10.5)	ል በ 5/12 7ነ
17 2 20	Ø0.303(7.7)	Ø0.407(10.35)	0.211(5.35)	0.433(11.0)	0.0L X107	VC.01711.00	\$0.5(1L.77
M14×1.5	Ø0.307(7.8)	Ø0.465(11.8)	0.217(5.5)	0.441(11.2)	0.700(10)	d0 47/12 0\	Ø0.54(13.7)
MITALIO	Ø0.303(7.7)	Ø0.457(11.6)	0.211(5.35)	0.433(11.0)	0.700(10)	90.47(1E.07	4(12:77
M18×1.5		Ø0.610(15.5)			0.707(20)	d0 62(16 0)	ø0.669(17.0)
MIOXI'O	Ø0.386(9.8)	Ø0.602(15.3)	0.230(5.85)	0.543(13.8)	0.767(20)	λη'92/16'ηλ	M0'41)£ 99'0M

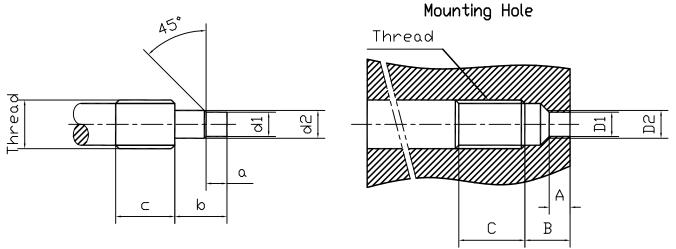
Thread	D1	D2	Α	В	С
1/2″-20	Ø0.314(7.98) Ø0.312(7.92)		0.225(5.72)	0.395(10.02)	0.75(19)
M14×1.5	Ø0.314(7.98) Ø0.312(7.92)	Ø0.512(13.0)	0.225(5.72)	0.395(10.02)	0.827(21)
M18×1.5	Ø0.401(10.19) Ø0.399(10.13)		0.242(6.15)	0.402(10.15)	1.00(25.4)

DATE: April/2005 V2.0



Model: CT6(V) or (MA)-TCx Dimensional Drawing Inches(mm)



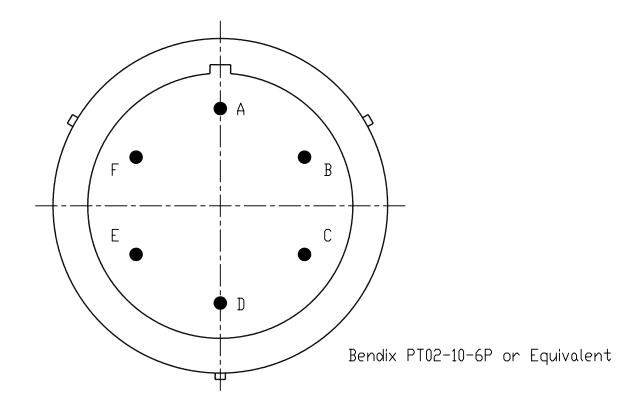


Thread	d1	d2	a	b		d3	d4
1/2"-20	Ø0.307(7.8)	Ø0.413(10.5) Ø0.407(10.35)	0.217(5.5)	0.441(11.2)	0 6 20(16)	d0 d1(10 5)	d0 5/12 7\
M14×1.5	Ø0.307(7.8)	Ø0.465(11.8)	0.217(5.5)	0.441(11.2)	0.700/10\	d0 47/12 0\	d0 54/10 7\
M18×1.5	Ø0.394(10.0)	Ø0.610(15.5)	0.236(6.0)	0.551(14.0)	n 707/20\	d0 < 2/1< 0\	d0 660(17.0)
LITOXI'A	Ø0.386(9.8)	Ø0.602(15.3)	0.230(5.85)	0.543(13.8)	0.767(20)	 \\ \(\O \) \(\O \) \(\O \)	Mn' / 1 \£ 00''n#

Thread	D1	D2	Α	В	С
1/2″-20	Ø0.314(7.98) Ø0.312(7.92)		0.225(5.72)	0.395(10.02)	0.75(19)
M14×1.5	Ø0.314(7.98) Ø0.312(7.92)	Ø0.512(13.0)	0.225(5.72)	0.395(10.02)	0.827(21)
M18×1.5	Ø0.401(10.19) Ø0.399(10.13)	Ø0.638(16.2)	0.242(6.15)	0.402(10.15)	1.00(25.4)

DATE: April/2005 V2.0





	mA Output	Volt □utput
	(Excitation-24Vdc)	(Excitation-24Vdc)
Pin A/Red	Input/Signal(+)	Signal(+)
Pin B/Black	Input/Signal(-)	Signal(-)
Pin C/White	No Connection	Excitation(+)
Pin D/Green	No Connection	Excitation(-)
Pin E/Blue	Calibration 1	Calibration 1
Pin F/Orange	Calibration 2	Calibration 2

DATE: April/2005 V2.0