







At Eurotherm we passionately support our customers with specialist knowledge and experience to help achieve process excellence through machine automation efficiency and regulatory compliance.

Our vision is to be the preferred supplier of machine automation products, applications, power and process control systems and services for customers in specialist industries, while our mission is to solve our customers' problems with pioneering products, bespoke systems and industry expertise.

Our wide range of products is rich in features and designed for easy operation and reduced engineering time. They contain market-leading control algorithms, recording and data management strategies which add value to industrial processes, improving quality, reducing waste and helping to keep data for as long as it is needed.

Decades of experience in providing world-class process control, recording and automation are supported by a continuous research and development program so that our solutions continually grow to meet modern challenges faced across a wide range of industries. Our customers are fully supported by a global sales and service network of highly qualified engineering personnel who understand the applications and industries they serve.

PID Controllers, Indicators and Alarm Units
Single Loop Controllers
Advanced and Multi Loop Controllers
$Indicators \dots \underline{\underline{6}}$
Alarm Units
Plastics Process Controller
Recorders and Data Acquisition
Paperless/Graphic
Paperiess/Graphic
Solid State Relays (SSRs) and Power Controllers
Solid State Relays (SSRs) and Simple Thyristor Controllers
Power Control
M 11 15 15 15 15 15 15 15 15 15 15 15 15
Machine and Process Automation Controllers
Programmable Automation Controllers (PACs)
Programmable Logic Controllers (PLCs)
Eurotherm Software
Eurotherm Product Software
Eurotherm System Software
2a. ca. ca. ca. ca. ca. ca. ca. ca. ca. c

Probes
Actuators  Valve Assemblies and Components
Systems and SolutionsWhat can Eurotherm do for you?16We know your application16
Global Turnkey Capability Engineering Services
Services and SupportTechnical Services18Accreditation Services18Validation Services (GAMP®)18Repair and Support Services18
Commissioning and Troubleshooting



# Single Loop Modular DIN Mount Controller

	piccolo™		piccolo™ 3000 Series					EPC3000			0 Series	EPC2000	
Features	P116	P108	P104	3216	3208	32h8	3204	EPC3016	EPC3008	EPC3004	3508	3504	
Panel size (DIN)	1/16	1/8	1/4	1/16	1/8	1/8	1/4	1/16	1/8	1/4	1/8	1/4	DIN Rail Mounting Width 33mm
IP Rating		IP65, NEMA1	2	IP65, NEMA 12 / NEMA 4X (3216 Only)			WD: I	WD: IP66, NEMA4x (Indoor Use) ST: IP65, NEMA 12		IP65, NEMA 12		IP20 (with connector plugs fitted)	
Display Type	LED 2x4 Digit (P116), LED 3x4 Digit (P108, P104)			Main: 4 digits Lower: 5 character starburst (3216/08/04) 19 character starburst (32h8)			High Visibility LCD three color multifunction display, 3008/3004 4.5,5 Digit PV, 2 starburst 3016 4 Digit PV, 1 starburst		Main PV: 5 digit plus4 line alphanumeric		External HMI panel		
Supply Voltage	24Vdc/ac 85-264V ac		4V ac		24V dc/ac	85-264V a	С	:	24Vdc/ac 85-264V ac		24V dc/ac 85-264V ac		24Vac/Vdc
Safety Approvals	EN14597 TR, FM		FM		EN 1459	7 TR, FM		EN14597 TR , EN13849 PLc Achilles CRT Level 1 Cybersecurity		-		EN13849 PLc Achilles CRT Level 1 Cybersecurity	
Input Type	TC,	RTD, mV, m/	A, CT		TC, RTD, i	mV, mA, C1	Г	TC, PT100/PT1000 RTD, mV, mA, Zirconia.		TC, RTD, mV, mA, Volts		TC, PT1000, mA, mV, Volts	
PV Accuracy	<0.25%		<0.25%			<0.1% low thermal drift		<0.1%		<0.1% low thermal drift			
Control Types	On/Off, PID		On/Off, PID, VP			On/Off, PID, VP, Carbon Potential		On/Off, PID, VP		On/Off, PID, VP			
Special Features	Undo function, P-Code quick setup		Recipes, Text messaging		Dual Input Control, Atmosphere Control, Recipes, Maths and Totalizer Function, Text Messaging, Application Templates, Gain Scheduling, Native Ethernet		Atmosp Recipes, Gain S	put Control, here Control, User Screens, Scheduling, er Comms	Recipes, Maths and Totalizer Functions Gain Scheduling, Native Ethernet				
SP Programmer	-			4 Ramp + 4 Dwell		Up to 20 programmes of 8 segments or 10 programmes of 24 segments			ograms 500 nents max	Up to 20 programmes of 8 segments of 10 programmes of 24 segments			
Analogue IP/OP	In: 2 Out: 3		In: 2 Out: 3		In 4, Out 3 3008/3004: 2PV, 1CT, 3 Isolated DC OP 3016: 1PV, 1CT, 1 Aux (RSP), 2 Isolated DC OP		ln:	5 Out: 6	In 1, Out 1				
Digital IP/OP		In 2, Out 4 In: 3 Out: 4 In 5, Out 4 8 (max) Open Collector DIO 3008/300			In: 40 Out: 41		In 3 (max), Out 3 (max).						
Digital Comms	Modbus RTU			Мо	dbus		Modbus RTU, EIA-485, Modbus/TCP, BACNet, Ethernet IP		Modbus, DeviceNet, Profibus, Ethernet*		Modbus RTU EIA-485, Modbus/TCP Ethernet		
User Wiring		_						✓		✓		✓	
Alarm Types	Hi, Lo, Dev, Sensor Fault, Heater fail, Process Fault		F		Heater fau reak, Event	lt,		Hi, Lo, Dev, Sensor fault, Heater fail, Rate of Change, Event		Hi, Lo, Dev, Heater fail, Sensor break, Event		Hi, Lo, Dev, Sensor fault, Rate of Change Event	

	Recorder/ Controller		Discre	ete Panel Mount Contro	Modular DIN Mount Controller		
Advanced and Multi Loop	0000	ESTÉ VOLV	35040 - And Grander and Street	26040	72440 5 1 27440		
		3000	) Series	2000	Series		
Features	nanodac™	3508	3504	2604	2704	Mini8™	
Panel size (DIN)	1/4	1/8	1/4	1	/4	DIN rail	
IP Rating	IP65, NEMA 12	IP65,	NEMA 12	IP	65	IP20	
Display Type	3.5" TFT color, 320 x 240 pixels	Main PV: 5 digit plus 4 line alphanumeric		2 x 5 dig LED + 2 line text	Dot Matrix	Remote	
Supply Voltage	24V dc/ac 85-264V ac	24V dc/ac 85-264V ac		24V dc/ac, 85-264V ac		24V dc	
Input Type	TC, RTD, mV, mA, Volts	TC, RTD, mV, mA, Volts		TC, RTD, m	V, mA, Volts	TC, mV, mA, RTD, CT	
PV Accuracy	<0.1%	<0.1%		<0.	1%	<0.1%	
Control Types	On/Off. PID. VP	On/Off, PID, VP		On/Off. PID, VP		On/Off. PID	
Control Loops	2	2			3	16	
Control Algorithms	Single, Cascade, User wired	Single, Override, User wired		Single, Cascade, Override, User wired		Single, User wired	
Special Features	Temperature/Humidity, Cascade Autotune, Carbon Potential, Recipes, Gain Scheduling, Master Comms, Native Ethernet	Temperature/Humidity, Carbon Potential, Recipes, Gain Scheduling, Master Comms		Carbon Potential, Humidity, Melt Pressure, Master Comms	Carbon Potential, Humidity, Melt Pressure, Vacuum	Temperature/Humidity Control, Load Diagnostics, Gain Scheduling	
SP Programmer	100 Programs, 25 Segments Local/USB/ FP	50 Programs 500 Segments max		50 Programs 60 Programs 500 Segments max 600 Segments max		8 Programs 16 Segments each	
Analogue IP/OP	In: 8 Out: 3	In: 5	5 Out: 6	In: 8	Out: 8	In: 32 Out: 8	
Digital IP/OP	In: 4 Out: 5	In: 40	Out: 41	In: 44	Out:43	In: 34 Out: 32	
Digital Comms	Modbus TCP/IP Master/Slave, EtherNet/IP Client/Server	Modbus, DeviceNet, Profitbus, Ethernet*		Modbus, DeviceNet Profitbus  Modbus, DeviceNet Profitbus, Ethernet*		Modbus, DeviceNet, Profitbus, Modbus TCP/IP EtherCAT, EtherNet/IP Server	
User Wiring	✓		✓	✓ ✓		✓	
Alarm Types	Hi, Lo, Dev,	Hi, Lo, Dev, Heater fail, Sensor break, Event		Hi, Lo, Dev, Heater fail	Event, Rate of Change	Hi, Lo, Dev, Heater fail, Sensor break, Event	

# Indicators and Alarm Units









		3000 Series		2000 Series
Features	3216i	32h8i	3204i	2408i
Panel size (DIN)	1/16	1/8	1/4	1/8
IP Rating	IP65 NEMA 4X	IP65 NEMA 12	P65 NEMA 12	IP65
Display Type	4 Digit LED plus 5 character alphanumeric	5 Digit LED plus 9 character alphanumeric	4 Digit LED plus 5 character alphanumeric	Large 5 Digit LED
Supply Voltage	24V dc/ac 85-264V ac	24V dc/ac 85-264V ac	24V dc/ac 85-264V ac	24V dc/ac 85-264V ac
Safety Approvals	EN14597/TW, FM	EN14597/TW, FM	EN14597/TW, FM	_
Input Type	TC, RTD, mV, mA, Custom	TC, RTD, mV, mA, Volts ,Custom, Strain gauge	TC, RTD, mV, mA, Custom	TC, RTD, mV, mA, Volts, Custom
User Calibration	5 point	5 point, Shunt, Load cell, Auto tare	5 point	15 point, Shunt, Load cell, Comparison, Auto tare
PV Input Selection	_	_	_	Hi, Lo, Select, Switchover, Derived
No of Alarms	4	4	4	8
Alarm Types	Hi, Lo, Dev, Sensor break, Rate of change	Hi, Lo, Dev, Sensor break, Rate of change	Hi, Lo, Dev, Sensor break, Rate of change	Hi, Lo, Dev, Sensor break, Rate of change, Event
No of Relay Outputs	3	2	2	7
Digital IP/Logic OP	In: 2 Out: 0	In: 2 Out: 0	In: 2 Out: 0	2 plus possible further 9/9
Retransmission	Non isolated	Isolated	Isolated	Isolated
Custom Messages	128 Characters	128 Characters	128 Characters	_
Slave Comms	Modbus RTU	Modbus RTU	Modbus RTU	Modbus RTU, DeviceNet, Profitbus DP
Melt Pressure	_	✓	_	✓
Transducer PSU	-	10V dc	-	5/10V dc
Transmitter PSU	_	24V dc	24V dc	29V dc

	Melt Pressure Controller	Melt Pressure Indicator			
Plastics Process Control	30400 2304c	30400 P304			
	picc	olo™			
Features	P304C	P304I			
Panel size (DIN)	1/4	1/4			
Display Type	2 x 5 Digit LED	2 x 5 Digit LED			
Supply Voltage	24V dc/ac 85-264V ac	24V dc/ac 85-264V ac			
Input Type	2 x strain gauge, Linear 0-10V, 0-20mA	2 x strain gauge, Thermocouple, PT100, PT500, Linear 0-10V, 0-20mA			
PV Accuracy	<0.1%	<0.1%			
Control Types	Melt pressure, Differential melt pressure	Melt pressure indication			
Control Loops	1	-			
Control Algorithms	PID	_			
Special Features	50mS update	50mS update			
Shunt cal	✓	✓			
Tanducer Power Supply	✓	✓			
Analog IP/OP	2 (control, retrans)	2 (retrans)			
Digital IP/OP	In: 4 Out: 3	Out: 3			
Digital Comms	Modbus RTU	Modbus RTU			
Alarm Types	High, Low, Deviation, Differential pressure	High, Low, Deviation, Differential pressure			

# Recorders and Data Acquisition

			Paperless Gra	aphic Recor	ders		Portable TU	JS Recorders	Recorder / Controller	Scalable Recorder
Paperless/ Graphic			del-		Venezio.	hā.			nto.	
			6000 Series	;						
Features	6100A	6180A	6100XIO	6180XIO	6180AeroDAQ	6100E	6100A	6180A	nanodac™	versadac™
Inputs	18	48	_	-	48	6	15	30	4	128 and 256 Dig
Graphic Display	5.5"	12.1"	5.5"	12.1"	12.1"	5.5"	5.5"	12.1"	3.5"	_
Protection	IF	P66	IP66	5	IP66	IP66	IP66	IP66	IP65 NEMA12	IP21
Relay Outputs		✓	_		✓	✓	_	_	✓	✓
Annotation		✓ ✓			✓	✓	✓	✓	✓	✓
Contact Inputs		✓ –		✓	_	_	_	✓	✓	
Communications	Modbus TCP/RTU Master & Slave, EtherNet/IP Server			erver	Modbus TCP Slave		/RTU Master & Net/IP Server	Modbus TCP/RTU Master & Slave, EtherNet/IP Client/Server		
Mathematics, Counters, Timers, Totalisers, PC Configuration, Ethernet/FTP		✓	✓		4	✓	<b>√</b>	<b>√</b>	1	<b>√</b>
Auditor Features		✓	✓		✓	✓	✓	✓	✓	✓
Batch		✓	✓		✓	✓	<b>√</b>	✓	✓	✓
Custom Screens		✓	✓		✓	_	✓	✓	_	_
Remote Viewing		✓	✓		✓	✓	✓	✓	✓	✓
Recording Speed	8Hz		8Hz	:	8Hz	1Hz	8Hz	8Hz	8Hz	8Hz
Trend Speed	8	BHz	8Hz	:	8Hz	1Hz	8Hz	8Hz	8Hz	8Hz
Network Addressing	DCHP, Boot P, Fixed IP					DCHP, Boo	ot P, Fixed IP	DHO	CP, Fixed IP	
USB		3	1		3	1	3	3	1	1
Reports	10		10		10	_	10	10	_	10
Groups		12	12		12	1	12	12	1	30
Review of History (screen)		✓	✓		✓	✓	1	✓	✓	-
AMS2750E		✓	✓		✓	_	✓	✓	✓	✓

# Power Controllers

	Simple Thyristor Controller
Solid State Relays (SSRs) and Simple Thyristor Controller	Enrythaus Control Cont
Features	ESwitch
Heater Type Constant Resistance	✓
AC Output	✓
Maximum Current (Amps)	50A
Maximum Voltage (Volts)	500V
Integrated Heatsink	✓
Controlled Phases	1
dc Logic Input	✓
ac Logic Input	✓
Firing Mode Zero Crossing	✓
'Partial Load Failure'	✓
Alarms	✓
Compliance	CE UL CSA EAC
Compliance to : EN60947-4-3	✓

# Power Controllers

	Single Phase	Single & I	Multi Channel	
Power Control				
	EFit™	EPack™ Lite	EPack™	EPower™
Description	Easy to integrate and commission, highly cost effective, the EFit power controller provides no compromise control for resistive and infrared heating elements.	The EPack Lite range offers a simplified choice, fast commissioning without any compromise on performance in order to provide a high level of quality, accuracy and reliability to the process.	EPack power controllers can deliver real savings, significantly reducing your energy costs. Get the most from your operations; quick and easy to install, integrate and commission.	The EPower controller uses the newest technologies and innovations to manage your process and reduce your energy costs. On every level it brings you the flexibility you need to meet your requirements now and in the future.
Level of Functionality	<i>33</i>	<i>5</i> / <sub>2</sub> +	23 23	47 47 47
Features				
Type of Load	Resistive / Transformer Primary / Silicon Carbide / Mosi / SWIR	Resistive / Transformer Primary	Resistive / Transformer Primary / Silicon Carbide / Mosi / SWIR	Resistive / Transformer Primary / Silicon Carbide / Mosi / SWIR
Network	1PH	1PH / 2PH / 3PH	1PH / 2PH / 3PH	1PH / 2PH / 3PH / 4PH
Voltage Line Max	100V-230V / 380V-500V	100V-500V	100V-230V / 380V-500V	100V-690V
Max Load/Current Power	16A-50A	16A-125A	16A-125A	"Compact 50A-630A / Decentralized 800A-4000A (MC)"
Load Coupling	1PH	Star (3S) / Delta (3D) / Star with Neutral (4S) / Open delta (6D)	Star (3S) / Delta (3D) / Star with Neutral (4S) / Open delta (6D)	Star (3S) / Delta (3D) / Star with Neutral (4S) / Open delta (6D)
Aux. Supply	Self Supply / 110V / 230V	24V / 100V-500V	24V / 100V-500V	110V / 230V
Input Type	mA / V / Potentiometer	mA / V / Potentiometer / Logic DC / Logic Contact	mA / V / Potentiometer / Logic DC / Logic Contact / Via Communication	mA / V / Potentiometer / Logic DC / Logic Contact / Via Communication
I/O	Fixed	Fixed / Adjustable	Fixed / Adjustable	Adjustable / Modular
Communication	-	_	Modbus TCP / Ethernet IP / EtherCAT / Profinet	Modbus TCP / Ethernet IP* / Profinet* / Profitbus
Extra	_	_	Daisy Chain / FDT	PLM energy management / Daisy Chain / 2 FDT
Firing mode	Phase Angle / Burst / Single Cycle / Advanced Single Cycle	Phase Angle / Burst / Single Cycle / IHC / Logic	Phase Angle / Burst / Mix (Burst/Phase Angle) / Single Cycle / IHC / Logic	Phase Angle / Burst / Mix (Burst/Phase Angle) / Single Cycle / IHC / Logic
Control	Voltage / Current Limitation	Voltage / Current / Open Loop	Voltage / Current / Power / Current Limitation / Open Loop / Transfer ControlLimitation	Voltage / Current / Power / Current Limitation / Open Loop / Transfer Control / Vrms Control / Irms Control
Alarm Diagnostic		Load Diagnostics / Network Diagnostics / Product Diagnostics	Load Diagnostics / Network Diagnostics / Product Diagnostics	Load Diagnostics / Network Diagnostics / Product Diagnostics
Certification	CE / UL/ EAC / CCC / ROSH	CE / UL/ EAC / CCC / ROSH	CE / UL/ EAC / CCC / ROSH	CE / UL/ EAC / CCC / ROSH

<sup>\*</sup>Ethernet and Profinet not for sale in the USA

# Machine Control and Process Automation

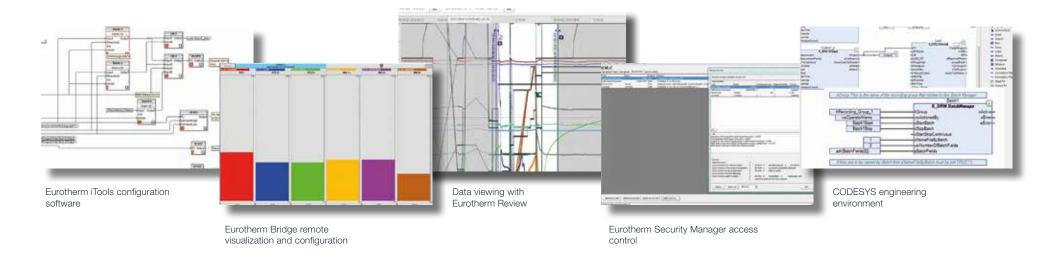
	Visual Su	pervisor	PAC			
Programmable Automation Controllers						
Features	Eycon™ 10	Eycon™ 20	T2750	T2550		
Display Type	5.5" QVGA	12.1" XGA	Ren	note		
IP Rating	IP	65	IP2	20		
Input Type	Ren	note	mV, V, mA, T/C, RTD, Potentiometer			
Analog IP/OP	Rem	note	In: 128 Out: 32	In: 64 Out: 32		
Digital IP/OP	Rem	note	In/Out: 256	In/Out: 128		
SP Programmer	8 Channels, 32	Segments each	8 Channels, 32 Segments each			
Batch	<b>~</b>	•	✓	_		
Recipe	<b>√</b>	•	✓			
Auditor Features	-		_			
Control	<b>√</b>	•	✓			
Data Logging	V	,	✓			
Ethernet (ELIN)	10/100	Mbps	10/100Mbps			
Modbus (Serial & TCP)	Master	/Slave	Master/Slave			
Profitbus	Mas	ster	Master	Slave		
Network Addressing	DHCP, Boot P, L	ink Local, Fixed	DHCP, Boot P, L	ink Local, Fixed		

	Modular PLC
Programmable Logic Controllers	OH.
Features	E+PLC <sup>400</sup>
Autotuning PID	✓
Setpoint Programmer	✓
Tamper Resistant Recording	✓
Archiving Strategy	✓
Batch Management	✓
Programming Platform	CODESYS (open)
Programming Languages	IEC61131-3 compliant CFC, FBD, IL, LD, SFC, ST
Product I/O Dependant on build variant	Al2, Al3, Al4, Al8, AO2, Dl16, DO16, RLY8, ZI
I/O Expansion Method	Modbus
Communications Protocols	FTP, Modbus TCP (Master/Slave), Modbus Serial RTU (Master/Slave), OPC-DA via PV based software
Suitable for AMS2750E Process	<b>√</b>
Recording Duration (approx) Based on 4 chs at intervals at: 1s 10s 20s 60s	50.5 days 1.28 years 2.77 years 8.3 years
Panel HMI (Protocol)	E+HMI <sup>150</sup> (OPC-DA) 07" and 13" size options
Web Visualization	✓
Mounting	DIN

<sup>\*</sup>Dependent on option board

## **Furotherm Product Software**

Typical configuration, data reporting, analysis and visualization capability from Eurotherm, an open industry standard IEC61131-3 CODESYS® PLC platform for Eurotherm E+PLC controllers.



## **Configuration software**

#### **Eurotherm iTools**

One versatile platform for configuration and monitoring of Eurotherm temperature and process controllers, power controllers and recorders.

A complete engineering studio for configuration, data logging, communication and monitoring.

#### 6000 Series software

#### **Eurotherm Bridge**

A powerful yet easy to use tool providing visualization and configuration to any Eurotherm 6000 series instrument from any PC anywhere in the world.

With the correct security access, the user can view any number of networked devices using the Local Area Network, intranet or internet.

## **Data Viewing/Reporting**

#### **Eurotherm Data Reviewer**

Eurotherm Data Reviewer is a software application designed for the viewing, analysis and printing of historical data files acquired from Eurotherm data acquisition equipment such as, but not limited to: Paperless graphical recorders − 6000 series, hybrid recorders/controllers − nanodac<sup>™</sup> recorder/controller range and Programmable Automation controllers − T2750 PAC.

### **Access Control**

#### **Security Manager**

A common tool across multiple ranges.

#### Configures:

- 6000 Series Recorder
- Eycon Visual Supervisor
- · Operations Viewer
- Eurotherm Review

## **Combination PLC software**

#### **CODESYS®**

Eurotherm E+PLC use open industry standard IEC61131-3 CODESYS® PLC platform. This enables simplified engineering through a single integrated programming and visualization development environment which also offers OEM customization and user level access to help safeguard engineering intellectual property.

For more information and downloads go to your local Eurotherm website >software

## Eurotherm System Software

Everyone talks about connecting the enterprise. Eurotherm® has been doing it for years with a versatile suite of software tools including system platform technologies and Wonderware PAC software built into our systems which offer:

Configuration tools	Visualization Packages				
Project Studio / Developer	Process Viewer	Operation Server and Viewer			
<ul> <li>Engineering tools for process automation</li> <li>Single point configuration</li> <li>Integrated development environment</li> </ul>	Low cost HMI     Use of iTools Active-X to visualize Eurotherm controllers     Contains iTools and EuroMBUS OPC server environment     LINtools and LIN OPC Server	<ul> <li>Comprehensive user authorization and tamper resistance via Security Manager</li> <li>Supports Ethernet, ARCnet and serial connections</li> <li>Auditor features meet 21 CFR Part 11</li> </ul>			

#### **Data Reporting**

#### **Information Manager**

- Provides system connectivity between the Eurotherm control network and the enterprise.
- Captures and stores all plant data all of the time
- Obtains data from our UHH with our Store & Forward functionality

#### . •

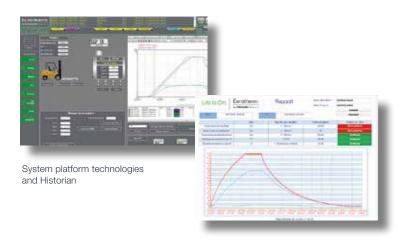
Ocean Data Systems Dream Report™
Integrated reporting solution for industrial automation. Designed to

extract data from almost any data source and automatically provide reports to anybody anywhere.

Ocean Data Systems Dream Report fits perfectly for both continuous and batch process applications.

#### **Applications Network support** OPC Servers and I/O Drivers for: **Security Manager Eurotherm Control and Application Modules** • Single point configuration Modbus A common security tool across multiple devices / I/O drivers ranges. • Standard supervisory workstation LIN devices interface Configures: Includes advanced communication Standard library blocks • 6000 Series Recorder diagnostic and monitoring tools. Operator faceplate · Eycon Visual Supervisor • WWPAC is provided to enable · Engineer point display · Operations Viewer integration of PAC instruments into • Eurotherm Review system platform technologies Intellution FIX32 and iFIX

- Reduced engineering effort with autobuild and single project environment
- Powerful graphic tools
- Instant access to data from you plant with online monitoring from any node
- OPC standards inbuilt to I/O drivers
- Built in Security Manager without making operation and procedures cumbersome
- Built in technologies to meet requirements such as FDA 21 CFR Part 11 and AMS2750E



Typical Ocean Data Systems Dream Report. Phases of heat/cool, temperature and setpoint analysis.

# Ancillary Equipment

	Probes			
Probes				
Features	In-Situ Carbon Probe AP1			
Output	1.00-2.00V dc			
Readout	% carbon probe into $8M\Omega$			
Power Supply	_			
Power Consumption	_			
Accuracy	±0.05 weight % carbon in normal operating range			
Response Time	Less than 1.0 second			
Thermocouple	Type K, R & S			
Isolation	-			
Ports	-			
Port Parameters	-			
Mounting	_			
Options	_			

<sup>\*</sup> Sensors should be used with controlling, recording and indicating instruments having an input impedance of 10 meg ohms or higher.

# Actuators

## **Valve Actuators**

Valve Assemblies and Components

















Features	EA01/EA02*	EA12*	EA20 Series*	EA31*	EA40 Series*	EA50 Series*	EA60 Series*	EA70 Series*
Output Types	24V ac 50-60Hz 120V ac 50-60 Hz 240V ac 50-60Hz	24V ac 60Hz 120V ac 60Hz 240V ac 60Hz	120V ac 60Hz 240V ac 60Hz 240V ac 50Hz	24V ac 60Hz 120V ac 60Hz 240V ac 60Hz	120V ac 60Hz 240V ac 60Hz 240V ac 50Hz	24V ac 60Hz 120V ac 60Hz 120V ac 60Hz 240V ac 60Hz 240V ac 50Hz	120V ac 50-60Hz	120V ac 60Hz 120V ac 50Hz
4-20m A Input	Selected Models	No	Optional	No	Optional	Optional	Optinoal	Optional
Auxillary Switches	No	1 Optional	1 Standard additional 2 or 4 switches optional	1 Standard additional 2 or 4 switches optional	1 Standard additional 2 or 4 switches optional			
Position Signal	No	No	Potentiometer optional	Potentiometer optional	Potentiometer optional	Potentiometer optional	Potentiometer optional	Potentiometer optional
90o Stroke		_	✓	_	✓	✓	✓	<b>√</b>
180o Stroke	-	✓	✓	_	✓	✓	✓	<b>√</b>
360o Stroke	_	_	_	✓	_	_	_	_
Linear Stroke	_	_	_	_	_	_	_	_
Torque	150-300lb-in	60lb-in	50lb-in	220lb-in	50lb-in	60-220lb-in	450lb-in	550-1300lb-in
NEMA Rating	NEMA4	NEMA1	NEMA 4 (Selected Models)	NEMA 4 (Selected Models)	NEMA 3 (Selected Models)	NEMA 4 (Selected Models)	NEMA 4 (Selected Models)	NEMA 4 (Selected Models)
UL Listed	✓	✓	✓	✓	✓	✓	_	✓
CUL or CSA	✓	✓	✓	✓	✓	✓	-	✓
CE	Selected Models	_	_	_	_	_	_	_

<sup>\*</sup> For Sale in North America Only.

# Systems and Solutions (available globally)

## What can Eurotherm solutions do for you?

Confidence in our application knowledge

Confidence in our control products and systems capability

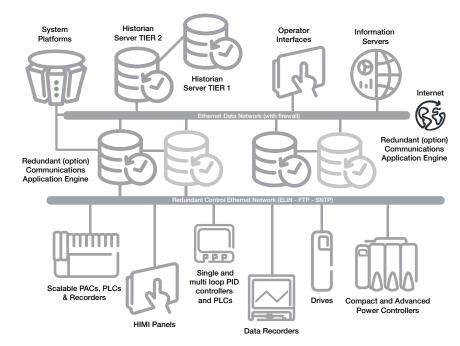
Confidence in optimizing value for money

We provide an expert team to work with your people in a successful partnership.

## We know your application

Eurotherm has significant experience in machine control and process control across a broad range of markets. Based on our application specific expertise, we have numerous successful installations around the world. The more challenging your control problem, the more value we bring.

Our core competency is process control applications and this expertise is what separates us from the typical system integrator.



Thermal solution architecture



## Global Turnkey Capability

In addition to Eurotherm expertise in process and machine control products, we also have a broad range of experience and engineering services to implement a complete solution for your application.

#### These services include:

## **Engineering Services**

- Custom engineered solutions
  - discrete instrumentation up to small and medium DCS systems
- Creating collaborative specifications
- System design
- System engineering
- Panel & cabinet building
- System Accuracy Test
- Factory Acceptance Testing (FAT)
- On-site installation & wiring services

- System installation, commissioning & startup services
- Validation IQ, OQ, PQ
- Comprehensive project management (including GAMP® & 21 CFR Part 11 Methodologies)
- Complete project documentation
- Network analysis
- Custom reports
- Analytics

## **Process Optimization**

Most businesses are driving down costs and striving to improve performance. We can help by bringing experienced engineers to your site, auditing the process and identifying possible improvements. Monitoring equipment can be installed to understand performance and costs, to create a baseline upon which the improvements can be measured. The solutions will range from simple enhancements, re-commissioning or possibly taking a completely fresh approach to the control solution. Typically, this work is completed when new projects are undertaken, but we believe that applying the experience of our engineers can improve the plant productivity at any time.

## Service and Support

Check region for availability.

#### **Technical Services**

- Free telephone and web based support via dedicated help desk
- Extended warranties available
- Loop tuning and optimization
- Business continuity plans
- Service Level Agreements
  - Breakdown: 24hr cover 7 days a week including response to site
  - Parts management, including bonded spares placed on site
  - Preventative maintenance and health checks
  - Remote diagnostic support
  - Disaster and recovery plan
  - Software and application support
  - Process and diagnostic predictive service
  - Global telephone support 24/7
  - Future proofing service, Asset always compliant with latest software and hardware

#### **Accredited Services to International Standards**

- Calibration: electrical, pressure, time, temperature and humidity
- Thermal Uniformity Surveys: (TUS) ovens, furnaces, freezers, chambers and System Accuracy Tests (SAT)
- Thermal Imaging

## **Validation Services (GAMP)**

- Auditing and consultation
- Complete validation to GAMP® guidelines & 21 CFR Part 11 requirements
  - Services to produce documentation for validation include:
  - User requirements, functional specification and design specifications
  - System build
  - Installation, operational and performance qualifications
- Services to maintain the validated state including:
  - Calibration
  - Like-for-like parts management to minimize revalidation effort
  - Controlled installation of patches and upgrades
  - System operation and administration
  - Backups and recovery solutions
  - Training for system operators and administrators

## **Repair and Support Services**

Eurotherm products repaired. Mandatory hardware and software upgrades applied as required.

For further information please contact

Phone: +1 703 724 7313

# Commissioning and Troubleshooting

## **Commissioning and Troubleshooting**

Our commissioning services include everything from configuring an instrument before it is shipped, though to on-site installation, troubleshooting startup and optimization. During this process your staff can be trained on the configuration and operator routine. Our engineers can work alone, or alongside your plant engineering staff to reduce costs and enable valuable knowledge transfer.

Refurbishing existing panels to upgrade the control and acquisition equipment is becoming increasingly popular. The Eurotherm engineer will take control of the complete project including panel and wiring modifications. This can provide a cost efficient method of gaining compliance to regulatory standards from ANSI, NADCAP and FDA.



#### Eurotherm US LLC

44621 Guilford Drive, Suite 100 20147 Ashburn, VA USA

Phone: +1-703-724-7300

www.eurotherm.com

Document Number HA029395USA Issue 14

Watlow, Eurotherm, EurothermSuite, EFit, EPack, EPower, Eycon, Chessell, Mini8, nanodac, piccolo and versadac are trademarks and property of Watlow its subsidiaries and affiliated companies. All other trademarks are the property of their respective owners.

©Watlow Electric Manufacturing Company. All rights reserved.

Contact your local sales representative



